Kelton Hill Crag

OS Ref: NY 926197 Alt: 390m

Grades



Situation and Character

Kelton Hill lies in Baldersdale just over 3km, as the crow flies, to the north-west of Goldsborough Carr, from where it is visible. The problems described are on good quality gritstone and the landings are mostly excellent, which is helpful as some of the top-outs are quite high-ball. It is a compact venue offering fine bouldering and an excellent outlook.

An initial visit was made by Alan and Carol Dougherty on 20.9.08. Next day the team was strengthened with the inclusion of Ron and Michael Kenyon, the latter of whom climbed, with ease, the harder problems that the older folk could not manage.

General Layout


The problems described all lie to the east of the last to be crossed stone wall. The Subsidiary Block is closest to the wall and situated just uphill of the two main blocks: Left-hand Block and Right-hand Block, separated by a chimney feature. The problems are described left to right, facing the outcrop.

Approach

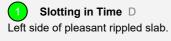
Kelton Hill Crag lies on moorland that is designated Access Land under the Countryside and Rights of Way Act 2000. Under the Act the land can also be subject to temporary closures of up to 28 days a year. Notification of closures should be posted at Access Points locally and, prior to a visit, can be checked on - www.openaccess.naturalengland.org.uk.

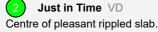
Aim for the road running along the north side of Baldersdale: approach directly from Romaldkirk, via Hunderthwaite or from Cotherstone, crossing under the dam of Hury Reservoir. Locate the Public Footpath that leaves the road at NY 915190, just north of East Carlingill farm. It is possible to park a couple of cars on the verge near this point - alternatively there is a small car-park at the road-head 600m farther on. Follow the path past the landing strip - one might want to muse upon the juxtaposition of this feature and land previously restricted of access for bird conservation reasons - pass through a gate and head north-east to the corner of the large field. At the corner ignore the stile carrying the footpath onwards. Instead cross the north-south aligned wall with care to avoid damage and head east crossing two further walls. Some scruffy outcrops, which may provide some problems, are passed en route. Please note that there is no right of access directly from the Pennine Way.

The Subsidiary Block



Kelton Hill Crag (1) Left






Time and Again S
Right arête with awkward start.

4 Out of Time f5 Scoop in south wall.

5 Time out of Mind f4 The blunt corner.

Left-hand Block



Kelton Hill Crag (2) Middle

6 Stairway M

On back comer of west face.

7 Tick Tock f5+

Middle of wall using obvious slot.

8 Groovy Time f5 Groove on right of west wall.

9 Climb in Time Saves Nine f5 Arête between west and south walls

Hard Times f5+
Just to right of arête using underclings.

11 Chocks Away! f5

Start on ledge - direct on slaps - serious with ledge below.

12 Bird-strike f5

From right-hand end of ledge through alcove to further ledge above. Easier if tall.

13 Crack-on f6A

Directly via tiny finger holds (? bullet-scars) - high-ball - easier for tall - drifting left misses the fun and difficulty.

14 Time Tom Man f5+

Side-pull and long reach to break-further reachy moves to top high-ball.

15 Pain of Time f6B

Leaning wall on impressively small holds

Sit start - f7a

16 Time on Our Side f5+

Use faith and friction to ascend arête/comer to left of chimney.


Sit start - f6b



Sit start - left side-pull-dyno for top.

There is an interesting traverse from $\underline{\textit{Time Torn Man}}$ to the chimney of $\underline{\textit{Chimney Time}}$ - grade unknown. Continuation could be considered to finish up $\underline{\textit{Time and Motion}}$.

Right-Hand Block



Kelton Hill Crag (3) Right

Chimney Time f4+

With a sit start climb up the chimney - the chockstone moves !!

19 Stolen Time f5+

1m right of chimney- undercut to reach break- awkwardly up headwall. Green, gritty and scary.

20 September O'clock f5

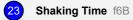
Follows the slight scoop in the centre of the block; started by a dynamic reach to a sinker jam in break.

21 Just in Time f5+

Use rib on right-hand end of block to reach awkward moves on headwall.



Start as for <u>Just in Time</u> but follow overhanging arête. Nasty landing-pad block below.



Just left of right-hand comer of roof - tiny pockets - to a "bit of a dyno to the top".

21.09.2008 Michael Kenyon

24 Time Waits For No Man f6A

Starts low to follow prow directly on tiny holds.



Trending slightly rightwards to an often inelegant finish.



Kelton Hill Crag - Time and Motion